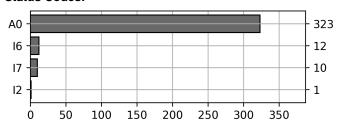


Daily Unique Assets Breakdown

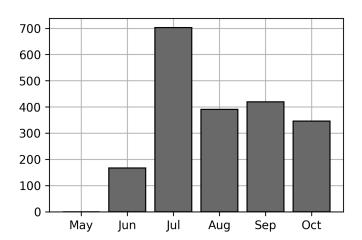
Current Usage

Total Daily Unique Assets:	346
Vendor Container Vertical ID	14
Vendor Container Horizontal ID	332

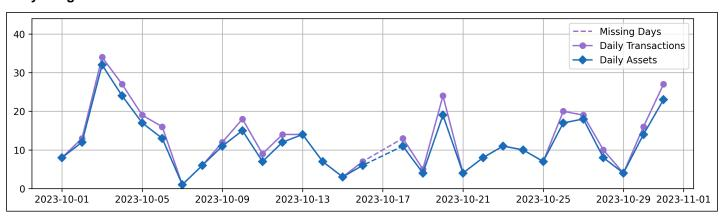
Status Codes:



Historical Usage



Daily Usage



Date	Daily Transactions	Daily Unique Assets
2023-10-01	8	8
2023-10-02	13	12
2023-10-03	34	32
2023-10-04	27	24
2023-10-05	19	17
2023-10-06	16	13
2023-10-07	1	1
2023-10-08	6	6
2023-10-09	12	11
2023-10-10	18	15
2023-10-11	9	7
2023-10-12	14	12
2023-10-13	14	14
2023-10-14	7	7
2023-10-15	3	3
2023-10-16	7	6
2023-10-18	13	11
2023-10-19	5	4



Customer: 2023.10 October COFC From: October 01, 2023 To: October 31, 2023

2022 40 20	31	10
2023-10-20	24	19
2023-10-21	4	4
2023-10-22	8	8
2023-10-23	11	11
2023-10-24	10	10
2023-10-25	7	7
2023-10-26	20	17
2023-10-27	19	18
2023-10-28	10	8
2023-10-29	4	4
2023-10-30	16	14
2023-10-31	27	23

Total

30 Day(s)	386 Transaction(s)	346 Unique Asset(s)

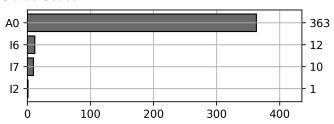


Transactions Breakdown

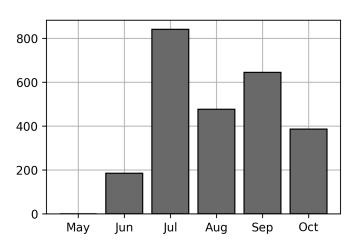
Transactions Done

Total Transactions:	386
Vendor Container Vertical ID	15
Vendor Container Horizontal ID	371

Status Codes:



Historical Usage



Yearly Usage

